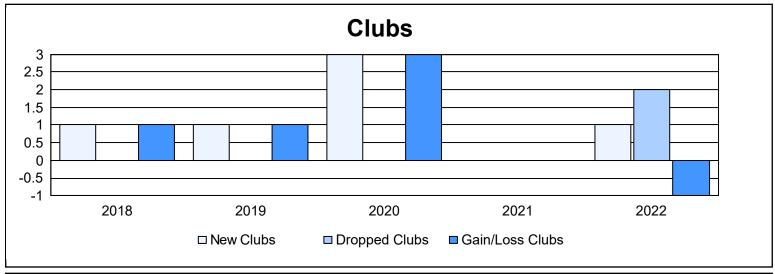
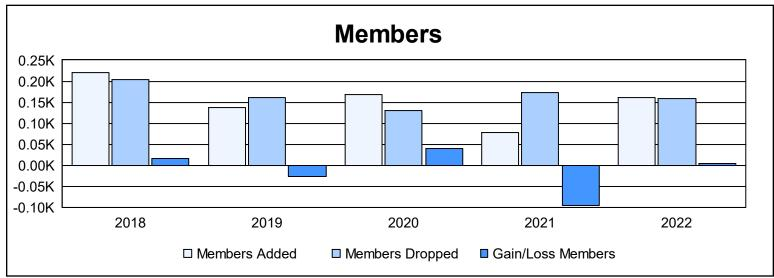
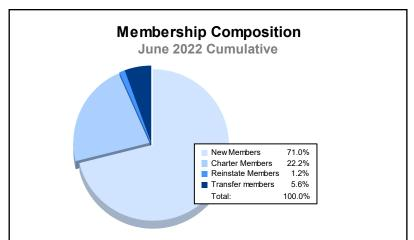
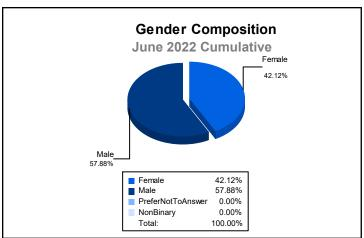
District 11 B1 As of June 2022 Cumulative

Year	New Clubs	Dropped Clubs	Gain/ Loss Clubs	New Members	Charter Members	Reinstate Members	Transfer Members	Total Member Added	Total Members Dropped	Gain/ Loss Members
2017-2018	1	0	1	135	75	4	7	221	204	17
2018-2019	1	0	1	103	24	3	6	136	162	-26
2019-2020	3	0	3	54	101	7	7	169	129	40
2020-2021	0	0	0	67	2	7	1	77	173	-96
2021-2022	1	2	-1	115	36	2	9	162	158	4
Average	1	0	1	95	48	5	6	153	165	-12









MBR0065 Page 2 of 2 10/11/2022 7:46:02AM